

# LT3BC050150-W | DATASHEET

# High-power LED backlights with integrated driver





#### **SPECIFICATIONS**

#### **Lighting specifications**

Illumination area height	(mm)	50
Illumination area width	(mm)	150
Number of LEDs		108
Light color, peak wavelength		white, 5700 K
Spectral FWHM	(nm)	-
Illuminance, continuos <sup>1</sup>	(klux)	143
Irradiance, continuos <sup>1</sup>	(W/m <sup>2</sup> )	401
Illuminance, boosted <sup>1</sup>	(klux)	285
Irradiance, boosted <sup>1</sup>	(W/m <sup>2</sup> )	807
Illuminance, strobe <sup>1</sup>	(klux)	787
Irradiance, strobe <sup>1</sup>	(W/m <sup>2</sup> )	2202
Diffuser		yes
Collimation film		optional

#### **Mechanical specifications**

Height	(mm)	58.0
Width	(mm)	176.0
Thickness	(mm)	24.0
Mass	(g)	287
Clamping system		4x M4 threaded holes
Environment		
Operating temperature	(°C)	0-40
Storage temperature	(°C)	0-50
Operating relative humidity	(%)	20-85, non condensing
Installation		Indoor use only
IP rating		IP54

#### **KEY ADVANTAGES**

**High-power light output** 

Built-in driver for continuous and strobe operations

Industry standard 5 PIN M12 Connector with PNP/NPN/analog dimming input

Optional collimating, polarizing and protective filters Compact & robust design with reduced thickness (24 mm) and thin edges

Automatic shutdown in case of overheating

**The LT3BC series** features high-performance LED backlights designed to provide high-power light output, excellent uniformity and contrast thanks to high-efficiency LEDs.

#### **Electrical specifications**

Operating mode		Continuous and strobe	
Supply voltage	(V)	24	
Current, continuos	(mA)	420	
Power consumption, contin- uos	(W)	10.1	
Current, boosted	(mA)	840	
Power consumption, boosted	(W)	20.2	
Pear current, strobe	(mA)	2400	
Peak power consumption, strobe	(W)	57.6	
Min pulse duration	(µs)	3	
Max pulse duration	(ms)	10	
Max duty cycle	(%)	10	
Typical pulse delay	(ns)	300	
Typical jitter	(ns)	10	
		PNP logic input,	
I/O interface		NPN dimming input ,	
		analog dimming input	
Connector		M12 straight plug	
		male connector	
Included cable		1x 20 cm pigtail	

#### Eye safety

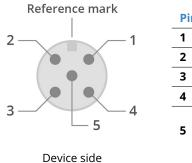
Risk group (CEI EN 62471:2010)
<sup>1</sup> At emitting surface.

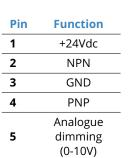
All product specifications and data are subject to change without notice to improve reliability, functionality, design or other. Photos and pictures are for illustration purposes only. Data are reported by design, actual lens performance may vary due to manufacturing tolerances.

Exempt



### **CONNECTOR PINOUT**



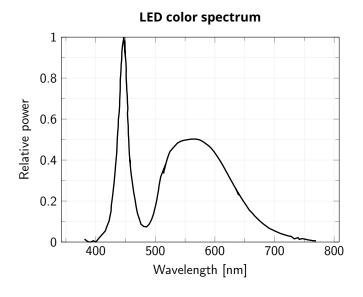


# COMPATIBLE PRODUCTS

## Full list of compatible products available here.



A wide selection of innovative machine vision components.



All product specifications and data are subject to change without notice to improve reliability, functionality, design or other. Photos and pictures are for illustration purposes only. Data are reported by design, actual lens performance may vary due to manufacturing tolerances.